

990 D



Legge's 990 D Deadlock Mortice Lock has been designed specifically to meet the requirements of the Australasian market. The 990 D is ideally suited for commercial, industrial, institutional and government buildings, where durability and security are of major importance.

The 990 D has a high purity die cast zinc alloy case to provide rigidity and precision. Major internal components are made of either stainless steel or sintered steel/copper alloy to provide durability and strength.

Features

- Simple design allows for key or turn to throw or retract deadbolt in several combinations for all your locking needs
- Standard lock suitable for doors 32mm to 50mm thick. Extended cylinders available to accommodate thicker doors
- A threaded pin is used for secure cylinder retention



	Warranties
Mechanical	30 years
Finish	allegion.co.nz/finisheswarranty



Specification guide

F	unction	Sub-function	Finish	Backset
	DeadlockL9D	Entry deadlock	Satin Chrome Plate	60mmstandard
1.	Function Select the desired function	n e.g. Deadlock		L9D
2.		nction e.g. D1 Entry Deadlock		L9D1
3.		g. Satin chrome plate		L9D1S

Finishes



Testing and Compliance



Security:

Rated ${\rm \widetilde{S}8}$ and SL8 for physical security, SC7–SC8 for cylinder security and K6 for keying security



Corrosion:

Rated C7 for corrosion

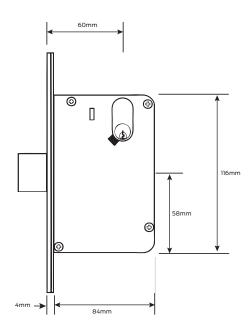


Durability:

Rated D8 for durability



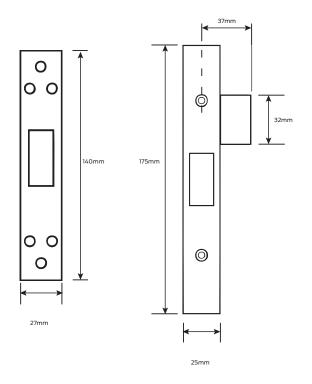
Legge 990 D Deadlock

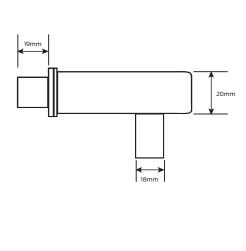


Deadbolt operated by key or turn

Specifications

Door type	Timber or metal	
Door thickness	32mm to 50mm standard. Extended cylinders available to accommodate thicker doors	
Lock case	High purity zinc alloy	
Outer forend	Stainless steel or brass	
Inner forend	Stainless steel	
Bolt	One piece sintered stainless steel	
Strike plate	Stainless steel or brass	
Backset	60mm	
Key cylinder	C4 6 pin keyway standard, Schlage C6 pin keyway optional, Schlage E6 pin keyway optional, Schlage Everest D keyway optional	

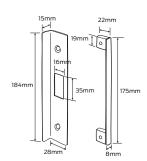




Legge 990 D Deadlock accessories

DR13 Rebate kit for D Series

This kit adapts bolts and strikes for 13mm rebated door preparations Finishes: Satin Stainless Steel or for special finishes available, refer to page 2





Legge 990 D Deadlock

Sub-function	Cams and adaptors
D1 - Entry deadlock Outside: Key operates bolt Inside: Turn operates bolt	5 7A
D3 - Double cylinder deadlock Outside: Key operates bolt Inside: Key operates bolt	3
D5 - Lock-up shop deadlock Outside: Key operates bolt	3
D7 - Exit deadlock Inside: Turn operates bolt	7A
D11 (RH) D12 (LH) - Escape deadlock Outside: Key operates bolt Inside: Turn retracts bolt only, turn cannot throw bolt	3 3A O

Legge 990 D Cams and Cam Adaptors



3



За





